

U.S. AIRPORT INFRASTRUCTURE NEEDS

2017 - 2021

U.S. airports have nearly \$100 billion in infrastructure needs during 2017 - 2021 to accommodate growth in passenger and cargo activity, rehabilitate existing facilities, and support aircraft innovation, according to ACI-NA's latest Infrastructure Needs Study released in March 2017.



9.6 JOBS



\$1.1 TRILLION IN ANNUAL ECONOMIC OUTPUT



800 MILLION PASSENGER

KEEP AMERICA'S AIRPORTS FROM FALLING BEHIND

Our nation's airports are falling behind. U.S. airports need new infrastructure investments to modernize for 21st century air travel demands. With \$20 billion in annual infrastructure needs, current funding only scratches the surface of airport funding requirements. It's time to get Washington out of the way of local airport investment decisions and help Hawaii airports become more financially self-sufficient.

We can meet our airport infrastructure needs by:

- Eliminating federal restrictions on the local Passenger Facility Charge user fee.
- 2. Maintaining the Airport Improvement Program.

SPOTLIGHT ON HAWAII AIRPORTS



Number of Commercial Airports in Hawaii: 7



Jobs Created and Supported by HI Airports: 221.890



Local Payroll Supported by HI Airports: \$7.2 Billion

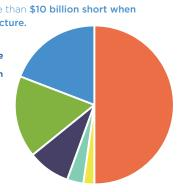


Total Economic Output of HI
Airports: \$21.6 Billion

AIRPORT INFRASTRUCTURE UNMET NEEDS

Annually, airports generate about \$10 billion to fund infrastructure projects. That leaves airports more than \$10 billion short when investing in local airport infrastructure.







INFRASTRUCTURE NEEDS IN HI:

\$3 BILLION

JOB CREATION POTENTIAL: **65,000**

THE PASSENGER FACILITY CHARGE USER FEE

ENHANCES THE PASSENGER EXPERIENCE













AIRPORT INFRASTRUCTURE NEEDS

Between 2017 and 2021, America's airports have nearly

\$100 BILLION

in capital needs.

That's

\$20 BILLION

a year.

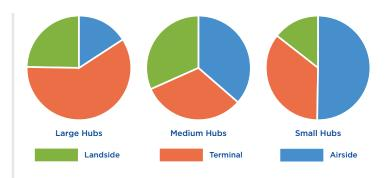
Where is that money needed most to make airports better for air passengers?

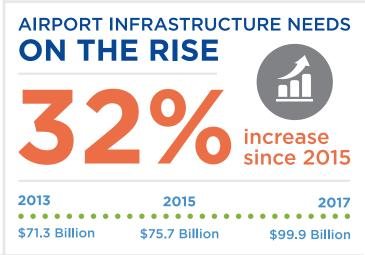
Terminal Buildings \$38 Billion

Airfield Capacity and Standards \$19 Billion

Reconstruction \$15 Billion

Surface Access \$13 Billion





PFC CONSTRAINTS

HAWAII AIRPORTS ARE MAXED OUT

Airport Name	Code	Hub Size	PFC Ceiling	PFC Constrained Until
Hilo International	ITO	S	\$4.50	7/1/2026
Honolulu International	HNL	L	\$4.50	7/1/2026
Kahului	OGG	М	\$4.50	7/1/2026
Kona International @ Keohole	KOA	S	\$4.50	7/1/2026
Lihue	LIH	S	\$4.50	7/1/2026

Source: FAA, as of January 2017